RESEARCH

Open Access

Knowledge, awareness, and use of folic acid among women of childbearing age living in a peri-urban community in Ghana: a crosssectional survey



Obed Akwaa Harrison^{1*}, Idolo Ifie², Chikere Nkwonta², Bennett Atta Dzandu¹, Albert Owusu Gattor³, Emma Efua Adimado⁴, Kofi Kafui Odoi⁴, Benedicta Aziavor⁵, Firibu Kwesi Saalia⁶ and Matilda Steiner-Asiedu¹

Abstract

Background Folic acid, a water-soluble B-complex vitamin, plays a crucial role in DNA synthesis and maintenance, making it particularly significant during reproduction. Its well-known ability to reduce the risk of congenital anomalies during the periconceptional period underscores its importance. The increased requirement for folate during pregnancy and lactation is essential to support the physiological changes of the mother and ensure optimal growth and development of the foetus and offspring. This study assessed the knowledge, awareness, and use of folic acid among pregnant and lactating women of reproductive age residing in Dodowa in the Shai Osu-Doku District, Accra, Ghana.

Methods The study was a cross-sectional design that involved 388 randomly selected participants (97 pregnant and 291 lactating women). Structured questionnaires were administered to gather information on the socioeconomic demographic characteristics, knowledge, awareness, and use of folic acid of the participants. Dietary intake was assessed using a food frequency questionnaire. The data were analysed using descriptive statistics and Pearson's chi-square analysis tests and are presented as frequencies and percentages, means, standard deviations, bar graphs, and pie charts. The significance of the results was determined at a 95% confidence interval.

Results The mean age of the participants was 31±5.0 years. Among the study participants, 46.1% demonstrated knowledge of folic acid deficiency, while approximately 68.3% had a high awareness of folic acid supplementation. Approximately 75% of the participants indicated that they had not used folic acid supplements within the week, and 15.5% reported consuming folic acid-fortified food per week.

Conclusions The women exhibited high awareness but poor knowledge regarding the usage of folic acid supplementation during pregnancy and lactation. Consequently, this lack of knowledge influenced the low use of folic acid supplements and low intake of folate-rich foods among pregnant and lactating mothers.

Keywords Folic acid, Folates, Vitamin B₉, Awareness, Knowledge, Neural tube defects

*Correspondence: Obed Akwaa Harrison oakwaa_harrison@st.ug.edu.gh

Full list of author information is available at the end of the article



© The Author(s) 2024. **Open Access** This article is licensed under a Creative Commons Attribution 4.0 International License, which permits use, sharing, adaptation, distribution and reproduction in any medium or format, as long as you give appropriate credit to the original author(s) and the source, provide a link to the Creative Commons licence, and indicate if changes were made. The images or other third party material in this article are included in the article's Creative Commons licence, unless indicate of the original autory regulation or exceeds the permitted use, you will need to obtain permission directly from the copyright holder. To view a copy of this licence, visit http://creativecommons.org/licenses/by/4.0/. The Creative Commons Deciration waiver (http://creativecommons.org/publicdomain/zero/1.0/) applies to the data made available in this article, unless otherwise stated in a credit line to the data.

Background

Folate has been extensively studied and demonstrated to have a crucial role in reducing the risk of neural tube defects (NTDs) in foetuses and megaloblastic anaemia in women of reproductive ages, as well as their offspring [1]. Estimates by Roger et al. [2] suggest that worldwide, approximately 500,000 children are born with spina bifida and an encephaly each year, and fortifying staple foods with synthetic folic acid has great potential to prevent folate-preventable neural tube defects, but currently, only approximately a quarter of that fortification potential is being averted [3]. The aetiology of neural tube abnormalities is multifaceted, involving a combination of genetic and environmental factors, including nutrition. Extensive intervention studies conducted globally have shown that even a relatively small dose of folic acid supplementation can protect against neural tube defects, and it is widely acknowledged that maternal intake of sufficient folic acid before and during early pregnancy (0.4 mg per day) can prevent between 50% and 70% of affected births [1].

In Africa, the estimated prevalence of neural tube defects is 1–3 per 1000 births annually [4, 5]. Although there are no official national statistics on the prevalence of NTDs in Ghana, some studies have reported estimates ranging from 1.15 to 1.6 per 1000 live births and stillbirths, varying depending on the study [4, 6]. Moreover, there is evidence suggesting that the low awareness of NTDs in Africa has hindered efforts to combat these defects [7]. Marrow samples have indicated that megaloblastic anaemia is found in 24-60% of pregnant and lactating women who do not regularly take prenatal folate or cobalamin supplements [8]. According to the Ghana Micronutrient Survey 2017 [9], the prevalence of folate deficiency among nonpregnant women aged 15 to 49 years in Ghana is estimated to be 53.8%, irrespective of their educational attainment, household wealth, or urban/rural residence. These findings emphasize the public health significance of folate deficiency among Ghanaian women, which can be attributed to factors such as lack of knowledge and low utilization of folate.

Therefore, it is imperative to explore the knowledge and use of folate among women of reproductive age, as it represents a significant barrier to preventing birth defects and promoting folate consumption either as a supplement or from foods.

Methods

Study design and setting

This study was a descriptive cross-sectional survey conducted in Dodowa, located in the Shai Osu-Doku District, Ghana. The Shai Osu-doku District is one of the ten districts comprising Ghana's Greater Accra Region. Geographically, it is situated in the southeastern part of Ghana, spanning latitudes 5° 45′ south to 6° 05′ north and longitudes 0° 05′ east to 0° 20′ west. The district encompasses a land area of 1528.9 square kilometres, accounting for approximately 41.5% of the entire region. Dodowa serves as the administrative capital of the district. According to the Ghana Statistical Service, the district's projected population is 67,105 individuals, with females representing 51.3% (34,425) and males comprising 48.7% (32,680) of the total population [10]. Notably, the district is predominantly rural, with approximately 76.7% of the population residing in rural areas, while only 23.3% reside in urban and peri-urban areas.

Some of the communities within the district are rapidly urbanizing due to their proximity to Accra, the capital of Ghana. The district is surrounded to the northeast by North Tongu District to the northeast, Yilo Krobo Municipality and Upper Manya District to the northwest, Akwapim North Municipality to the west, Kpone Katamanso Municipality to the southwest, Ningo-Prampram District to the south, and Ada West District to the east. Agriculture (farming, fishing) and small trading, which employ 58.6% of the population, are the district's mainstays [10].

Sample size and study population

The sample size was calculated using the formula below, developed by [11]. The sample size was calculated using a 53.8% prevalence of folic acid deficiency among women aged 15 to 49 [9].

$$N = \frac{Z^2 \times P (1 - P)}{D^2}$$

where:

N=the minimum required sample size.

Z=the critical value for the 95% confidence level (1.96). P=the estimated prevalence of folic acid deficiency in Ghana (0.538).

D = the margin of error (0.05).

$$N = \frac{1.96^2 \times 0.538 (1 - 0.538)}{0.05^2}$$
$$N = 381.94 \approx 382$$

5% was added to the predicted sample size to account for the risk of nonresponse or incomplete questionnaires. As a result, the study's overall sample size was estimated to be 400 pregnant and lactating women of reproductive ages.

Sampling method.

In this study, simple random sampling using the modified random walk door-to-door approach described by Flynn et al. [12] was employed to select a total of 388 pregnant and lactating women of reproductive age, between 15 and 49 years, in Dodowa. The modified random walk door-to-door approach integrates a stochastic element into traditional canvassing or data collection strategies. By selectively targeting doors in a semi-random manner, informed by algorithms that consider various factors like demographics, prior engagement, and geographic specifics, this method aims to minimize selection bias and enhance the diversity of the collected data or the outreach impact. The approach strikes a balance between randomness and strategic selection, ensuring a wider and more varied interaction base. This not only enriches the quality and representativeness of the data or feedback gathered but also potentially uncovers new insights by reaching previously overlooked segments [12]. The selection of study participants was based on predefined inclusion and exclusion criteria. The inclusion criteria were pregnant and lactating women aged between 15 and 49 years who possessed effective communication skills and demonstrated a willingness to participate in the study. Potential participants who exhibited apparent health issues and non-residents of the study area were excluded.

Data quality assurance

The questionnaire was pretested at Sota, which is a neighbouring community. The pregnant and lactating women in this town had similar characteristics as the pregnant and lactating women in Dodowa. Based on the responses collected, suitable changes to the questionnaire were made to ensure reproducibility, clarity, and accuracy. The raw data received from the survey were kept on the Kobo Collect data management system, and data were collected with tablets and mobile devices, with only the researcher and supervisors having access to it. The respondents' anonymity was guaranteed by issuing codes. To maintain anonymity and confidentiality, names and personal descriptive data were also removed.

Survey instruments and interviewing

A semi-structured questionnaire was used to conduct the survey. The questionnaire had four sections, three of which were drawn from the study's goal: knowledge as well as awareness and use of folic acid and frequency of consumption of naturally occurring folate, while the other was background information. The research instrument had 21 questions. The survey was designed in English; however, it was administered in both English and the local dialect (Twi, Fante, Ga, or Ewe). Interviews were conducted in the households of the participants by trained field assistants who were multilingual. This allowed pregnant and lactating women who could not speak English to comprehend and appropriately and comfortably respond to the questionnaire. The questionnaires were constructed based on relevant literature and recommendations from experts.

Data processing and analyses

Questionnaire information was coded, entered, and analysed using the Statistical Package for Social Sciences (SPSS) version 27.0 for Windows and reported using tables and figures. Descriptive statistics of frequencies, percentages, means, and standard deviations were used to describe the characteristics of the pregnant and lactating mothers: age, education level, marital status, ownership of items, sources of food, lighting, and water, Folic acid/folate knowledge, Folic acid/folate use and attitude towards Folic acid/folate usage. Folic acid/ folate knowledge and awareness were determined based on nutrition knowledge scores. Scores were coded as 1 for a correct response and 0 for an incorrect response. The overall Folic acid/folate knowledge and awareness score for women was determined by the number of accurate responses; 6 questions yielded a total score of 6 as such, a score of 4-6 was classified as good knowledge and awareness and those less than 4 were classified as poor folic acid/folate knowledge and awareness. In this study, Knowledge of folic acid/folate was defined by a set of questions on the food sources of folic acid, the importance, consequences of deficiency on pregnancy and childbirth as well as the occurrence of neural tube defects. Awareness of folic acid/ folate covered issues such as source of information on folic acid and general consciousness and use of folic acid/folate supplements. Pearson's chi-square analysis was performed to establish relationships between Folic acid/folate knowledge scores, awareness scores, and the use of folic acid supplements. The significance of the results was determined at a 95% confidence interval.

Results

Table 1 profiles the background characteristics of the participants. A total of 388 participants comprising of pregnant (25%) and lactating (75%) women actively participated in the study, and the Ga-Adangbe ethnic group was the dominant group (38.4%). The mean age of the study participants was 31±5 years. Most women (72.9%) fell within the 30-39 age group. In terms of educational attainment, approximately one-third of the respondents (36.3%), had completed junior high school, and the lowest, 3.6%, had no formal education. Christianity was the predominant religion among the respondents, accounting for 93.6% of the participants, and the rest fell within other religious groups (Muslims, Judaism, Hinduism, and Buddhism). More than half of the participants (53.9%) reported being unemployed. Concerning marital status, approximately 71.9% of the respondents were married, while the remaining 18.3% were unmarried, and 9.8% were cohabiting.

Regarding monthly income, it ranged between Ghs 399 or less to 2999, with 36.1% of the participants having a

 Table 1
 Sociodemographic characteristics and birth history of participants (N=388)

Reproductive status 97 (25.0) Lactating 291 (75.0) Age (years) (M±SD)* 31 ±5.0 15–19 18 (14.6) 20–29 84 (21.6) 30–39 283 (72.9) 40–49 3 (0.8) Religion 17 (30.2) Christian 363 (93.6) Muslim 19 (4.9) Other* 61.5) Ethnic group 4kan Akan 117 (30.2) Ewe 100 (25.8) Ga-Addangbe 149 (38.4) Mole-Dagbani 10 (2.6) Other* 12 (3.1) Educational level 10 (2.6) No education 14 (3.6) Primary 48 (12.4) Junior High School 141 (36.3) High School Education 25 (6.4) Vocational 102 (26.3) Tertiary 58 (14.9) Occupation 140 (36.1) Monthly income (GHS) 30.8) 2000–2999 55 (14.2) Martied 71 (18.3	Respondents' characteristics	n (%)
Pregnant97 (25.0)Lactating291 (75.0)Age (years) (M±5D)*31 ± 5.015-1918 (14.6)20-2934 (21.6)30-3934 (27.9)40-4930.8)Fuligion19 (4.9)Christian363 (93.6)Muslim19 (4.9)Other ^a 10 (25.8)Ga-Adangbe149 (38.4)Mole-Dagbani10 (25.8)Ga-Adangbe149 (38.4)Mole-Dagbani10 (26.1)Other ^b 10 (25.8)Frimary48 (12.4)Junior High School14 (36.3)Primary48 (12.4)Junior High School14 (36.3)Primary25 (6.4)Vocational120 (25.3)Tertiary29 (35.3)Motherployed179 (45.1)Not employed199 (45.1)Motiny income (GHS)191 (45.1)2000-299930.8)2000-299930.8)2000-299930.8)Married21 (18.3)Chabiting38 (98.1)Married38 (98.1)Married38 (98.1)Married38 (98.1)Married38 (98.2)Married38 (98.2)Married30 (37.4)P-230.8Married30 (37.4)P-230.2Married30 (37.4)Motapplicable (for women without children)92 (37.6)P-230.230.6Married30 (37.4)Moried30 (37.4)Mori	· · · · · · · · · · · · · · · · · · ·	
Lacting 291 (75.0) Age (years) (M±SD)* 31 ± 5.0 15-19 18 (14.6) 20-29 84 (21.6) 30-39 283 (72.9) 40-49 30.8) Beligion 10 Christian 363 (93.6) Muslim 19 (4.9) Other ^a 6 (1.5) Ethic group 117 (30.2) Kan 100 (25.8) Ga-Adangbe 149 (38.4) Mole-Dagbani 10 (2.6) Other ^b 12 (3.1) Educational level 10 (2.6) No education 14 (36.3) Primary 48 (12.4) Junior High School 141 (36.3) High School Education 20 (25.3) Tertary 28 (6.4) Vocational 102 (26.3) Tertary 30.8 Mothy income (GHS) 200 1000 25 (6.4) 1001-1999 30.8 2000-2999 50 (21.5) Martied status 20.9		97 (25.0)
Age (years) (M±SD)*31±5.015–1918 (14.6)20–2984 (21.6)30-39283 (72.9)40–49283 (72.9)40–4930.30Religion19 (4.9)Christian363 (93.6)Muslim19 (4.9)Other ^a 6 (1.5)Ethnic group100 (25.8)Ga-Adangbe149 (38.4)Mole-Dagbani100 (2.6)Cther ^b 12 (3.1)Educational level14 (3.6)Primary48 (12.4)Junior High School14 (36.3)High School Education25 (6.4)Vocational120 (25.8)Gorupation100 (2.6)Vocational14 (36.6)Primary48 (12.4)Junior High School14 (36.3)High School Education25 (6.4)Vocational15 (3.6)Status30 (20.6)Diretary20 (25.3)Monthy income (GHS)30.8)200-299955 (14.2)Marital status38 (9.8)Married38 (9.8)Married38 (9.8)Married308 (79.4)No308 (79.4)No308 (79.4)No308 (79.4)No308 (79.4)Adu278 (71.6)Gravitity92 (3.1)Chardity218 (3.6)Marting20.2)Mothy income (GHS)308 (79.4)No308 (79.4)No308 (79.4)No308 (79.4)No308 (79.4)		
15-1918 (14.6)20-2984 (21.6)30-39283 (72.9)40-4930.8)Religion10Christian363 (93.6)Muslim19 (4.9)Other ^a 61.5)Ethnic group100 (25.8)Ga-Adangbe149 (38.4)Mole-Dagbani10 (2.6)Other ^b 12 (2.6)Primary48 (12.4)Junior High School141 (36.3)High School Education25 (6.4)Vocational102 (26.3)Tertiary58 (14.9)Dotterbo120 (26.3)Tertiary58 (14.9)Junior High School140 (36.1)Vocational102 (26.3)Tertiary58 (14.9)Dotterbo120 (26.3)Tertiary58 (14.9)Dotterbo120 (26.3)Tertiary58 (14.9)Dotterbo120 (26.3)Tertiary58 (14.9)Dotterbo120 (26.3)Tertiary58 (14.9)Dotterbo120 (26.3)Tertiary58 (14.9)Dotterbo120 (26.3)Tertiary59 (26.4)Not employed20 (26.3)Adon-100025 (64.1)1001-199930.8)2000-299950 (14.2)Darial status101 (18.3)No38 (79.4)No38 (79.4)No38 (79.4)No38 (79.4)No38 (79.4)No38 (79.4)No38 (79.4)No <td< td=""><td>-</td><td></td></td<>	-	
20-2984 (21.6)30-39283 (72.9)40-4930.8)Heligion1Christian363 (93.6)Muslim19 (4.9)Other ^a 10Ethnic group1Akan117 (30.2)Ewe100 (25.8)Ga-Adangbe149 (38.4)Mole-Dagbani10 (2.6)Other ^b 12 (2.6)Other ^b 12 (3.6)Furinary48 (12.4)No education14 (3.6)High School141 (36.3)High School141 (36.3)High School102 (26.3)Tertiary58 (14.9)Vocational102 (26.3)Tertiary58 (14.9)Not employed109 (36.3)Monthy income (GHS)140 (36.1)100025 (64.1)1001-19993 (0.8)2000-299950 (12.2)Married71 (18.3)Cohabiting38 (98.1)Married71 (18.3)No308 (79.4)Married90 (13.2)Panced pregnancies101 (13.3)No308 (79.4)No308 (79.4)No308 (79.4)No308 (79.4)No308 (79.4)Married20.2)Harried20.2)Harried20.2)Harried20.2)Harried20.2)Harried20.2)Harried20.2)Harried20.2)Harried20.2)Harried20.2)		18 (14.6)
30-39283 (72.9)40-493 (0.8)Heligion19Christian363 (93.6)Muslim19 (4.9)Otheran19 (4.9)Otheran10 (2.5)Ethic group100 (2.5)Ga-Adangbe149 (38.4)Mole-Dagbani10 (2.6)Otherb12 (3.1)Ethic ational level10 (2.6)No education14 (3.6)Primary48 (12.4)Junior High School141 (36.3)High School Education25 (6.4)Vocational20 (2.5)Tertiary20 (3.5)Not employed29 (3.9)Mothly income (GHS)140 (36.1)2000-20993 (3.8)Married3 (3.8)Motaring3 (3.8)Married3 (3.8)Married3 (3.8)Married3 (3.8)No3 (3.8)Married3 (3.8)Married3 (3.8)Married3 (3.8)Married3 (3.8)Married3 (3.8)No3 (3.7)Solabiting3 (3.8)Married3 (3.8)Married3 (3.8)Married3 (3.8)No3 (3.7)Solabiting3 (3.8)Married3 (3.8)Married3 (3.8)Married3 (3.8)Married3 (3.8)Married3 (3.8)Married3 (3.8)Married3 (3.8)Married3 (3.8)Married	20–29	
ReligionChristian363 (93.6)Muslim19 (4.9)Other ^a 6 (1.5)Ethnic group1Akan117 (30.2)Ewe100 (25.8)Ga-Adangbe149 (38.4)Mole-Dagbani10 (2.6)Other ^b 12 (3.1)Educational level14 (3.6)Primary48 (12.4)Junior High School14 (3.6)Primary48 (12.4)Vocational14 (3.6)Primary48 (12.4)Junior High School14 (3.6)Primary58 (1.4)Vocational102 (26.3)Tertiary25 (6.4)No education20 (2.6)Tortiary20 (3.8)Octupation140 (3.6)Mothy income (GHS)140 (3.6)1001-199925 (6.4)1001-199925 (6.4)1001-199925 (6.4)2000-299955 (12.2)Married21 (18.3)Chabiting38 (9.8)Married21 (18.3)No38 (9.8)Married21 (18.3)No38 (9.8)Na38 (9.8)Married21 (18.3)No38 (9.8)No38 (9.8)Married91 (18.3)No38 (9.8)Married101 (18.3)Married102 (25.3)Chabiting38 (9.8)No38 (9.8)Married102 (25.3)Chabiting38 (9.8)No38 (9.8)Married <td>30-39</td> <td></td>	30-39	
Christian363 (93.6)Muslim19 (4.9)Othera6 (1.5)Ethnic group100 (25.8)Ga-Adangbe149 (38.4)Mole-Dagbani10 (2.6)Othera10 (2.6)Othera10 (2.6)Othera10 (2.6)Othera10 (2.6)Othera10 (2.6)Statistica14 (3.6)Primary48 (12.4)Junior High School141 (36.3)High School Education25 (6.4)Vocational102 (26.3)Tertiary58 (14.9)Dotterpione209 (53.9)Mothly income (GHS)209 (53.9)300 relas140 (36.1)400-100025 (6.4)1001-1999200 (29.9)501 (20.2)55 (14.2)Married21 (18.3)Cohabiting38 (9.8)Married21 (18.3)No308 (79.4)No308 (79.4)No308 (79.4)No308 (79.4)Adamine (ISI)30.8Married9 (2.3)Planed pregnancies11 (18.3)No308 (79.4)No308 (79.4)No308 (79.4)No308 (79.4)Adamine (ISI)308 (79.4)Adamine (ISI)308 (79.4)No308 (79.4)No308 (79.4)No308 (79.4)No308 (79.4)No308 (79.4)No308 (79.4)No308 (79.4)No308 (79.4) <td>40-49</td> <td>3 (0.8)</td>	40-49	3 (0.8)
Muslim19 (4.9)Other ³ 6(1.5)Ethnic group100 (25.8)Akan117 (30.2)Ewe100 (25.8)Ga-Adangbe149 (38.4)Mole-Dagbani10 (2.6)Other ^b 12 (3.1)Educational level12 (3.1)Frimary48 (12.4)Junior High School141 (36.3)High School Education25 (6.4)Vocational25 (6.4)Vocational20 (25.3)Tertiary28 (14.9)Junior High School Education20 (25.3)Cocupation20 (25.3)Employed179 (46.1)Not employed209 (53.9)Monthly income (GHS)30.8)2000-29995 (14.2)Juniar I status14 (36.1)400-100025 (6.4)1001-19993 (0.8)2000-29995 (14.2)Married71 (18.3)Cohabiting38 (9.8)Married279 (71.9)Planned pregnancies11Yes71 (18.3)No308 (79.4)Not applicable (for women without children)9 (2.3)Gravidity278 (71.6)1-2102 (26.3)3-4278 (71.6)2-4278 (71.6)2-524.010025.6410125.6410129.910129.910129.910129.910220.910320.910429.910529.9	Religion	
Other ^a 6(1.5) Ethnic group 117 (30.2) Akan 117 (30.2) Ewe 100 (25.8) Ga-Adangbe 149 (38.4) Mole-Dagbani 10 (2.6) Other ^b 12 (3.1) Educational level 12 (3.1) No education 14 (3.6) Primary 48 (12.4) Junior High School 141 (36.3) High School Education 25 (6.4) Vocational 102 (26.3) Tertiary 25 (6.4) Vocational 109 (36.1) Mothy income (GHS) 29 399 or less 140 (36.1) 400–1000 25 (6.4) 1001–1999 3 (0.8) 2000–2999 5 (14.2) Martial status 140 (36.1) Mothy income (GHS) 38 (9.8) Married 21 (18.3) Cohabiting 38 (9.8) Married 21 (18.3) No 308 (79.4) Not applicable (for women without children) 20.2) Gravidity 278 (71.6) A or more	Christian	363 (93.6)
Ethnic group 117 (30.2) Akan 117 (30.2) Ewe 100 (25.8) Ga-Adangbe 149 (38.4) Mole-Dagbani 10 (2.6) Other ^b 12 (3.1) Educational level 12 (3.1) No education 14 (3.6) Primary 48 (12.4) Junior High School 141 (36.3) High School Education 25 (6.4) Vocational 102 (26.3) Tertiary 58 (14.9) Occupation 20 (53.9) Tertiary 58 (14.9) Not employed 20 (53.9) Monthly income (GHS) 30 (81.9) 2000-2099 20 (53.9) Monthly income (GHS) 30.8 2000-2099 3 (0.8) 2000-2099 3 (0.8) 2000-2099 3 (0.8) 2000-2099 3 (0.8) 2000-2099 3 (0.8) 2000-2099 3 (0.8) 2000-2099 3 (0.8) Married 3 (0.8) Not married 3 (0.8) Not applicable (for women without children)	Muslim	19 (4.9)
Akan 117 (30.2) Ewe 100 (25.8) Ga-Adangbe 149 (38.4) Mole-Dagbani 10 (2.6) Other ^b 12 (3.1) Educational level 12 (3.1) No education 14 (3.6) Primary 48 (12.4) Junior High School 141 (36.3) High School Education 25 (6.4) Vocational 102 (26.3) Tertiary 58 (14.9) Occupation 20 (25.3) Tertiary 58 (14.9) Not employed 209 (53.9) Monthly income (GHS) 209 (53.9) 399 or less 140 (36.1) 400–1000 25 (6.4) 1001–1999 3 (0.8) 2000–2999 3 (0.8) 2000–2999 3 (0.8) 2000–2999 3 (0.8) 2000–2999 3 (0.8) 2001–1999 3 (0.8) 2001–1999 3 (0.8) 2001–2999 3 (0.8) 2001–2999 3 (0.8) 2011 29 (20.1)	Other ^a	6 (1.5)
Eve 100 (253) Ga-Adangbe 149 (384) Mole-Dagbani 10 (2.6) Other ^b 12 (3.1) Educational level 14 (3.6) Primary 48 (12.4) Junior High School 141 (36.3) High School Education 25 (6.4) Vocational 102 (26.3) Tertiary 58 (14.9) Occupation 209 (53.9) Monthly income (GHS) 209 (53.9) Monthly income (GHS) 39 or less 399 or less 140 (36.1) 400–1000 25 (6.4) 1001–1999 3 (0.8) 2000–2999 55 (14.2) Married 71 (18.3) Cohabiting 38 (9.8) Married 279 (71.9) Planned pregnancies 101 (2.63) Yes 71 (18.3) No 308 (79.4) Not applicable (for women without children) 9 (2.3) Gravidity 278 (71.6) 0-2 102 (26.3) 3-4 278 (71.6) <tr< td=""><td>Ethnic group</td><td></td></tr<>	Ethnic group	
Ga-Adangbe 149 (38.4) Mole-Dagbani 10 (2.6) Other ^b 12 (3.1) Educational level 14 (3.6) Primary 48 (12.4) Junior High School 141 (36.3) High School Education 25 (6.4) Vocational 102 (26.3) Tertiary 25 (6.4) Vocational 102 (26.3) Tertiary 20 (35.3) Mothly income (GHS) 20 (53.9) Monthly income (GHS) 20 (35.9) Monthly income (GHS) 30 (38.1) 2000-2999 25 (6.4) 1001-1999 3 (0.8) 2000-2999 55 (14.2) Marital status 140 (36.1) Morting 38 (9.8) Married 279 (71.9) Planned pregnancies 11 (18.3) No 308 (79.4) Not applicable (for women without children) 9 (2.3) Gravidity 278 (71.6) 0-2 278 (71.6) 3-4 278 (71.6) 4 or more <	Akan	117 (30.2)
Mole-Daphani 10 (2.6) Other ^b 12 (3.1) Educational level 14 (3.6) Primary 48 (12.4) Junior High School 141 (36.3) High School Education 25 (6.4) Vocational 102 (26.3) Tertiary 25 (6.4) Vocational 102 (26.3) Tertiary 179 (46.1) Not employed 200 (53.9) Monthly income (GHS) 179 (46.1) 399 or less 140 (36.1) 400–1000 25 (6.4) 1001–1999 3 (0.8) 2000–2999 55 (14.2) Marital status 279 (71.9) Not married 71 (18.3) Cohabiting 38 (9.8) Married 92.3) Planned pregnancies 29 Yes 71 (18.3) No 308 (79.4) Not applicable (for women without children) 9 (2.3) Gravidity 92.3) Idaditional (18.3) 308 (79.4) No 308 (79.4) No 308 (79.4) No 278	Ewe	100 (25.8)
Other ^b 12 (3.1) Educational level 14 (3.6) Primary 48 (12.4) Junior High School 141 (36.3) High School Education 25 (6.4) Vocational 102 (26.3) Tertiary 50 (2000) Occupation 179 (46.1) Not employed 079 (30.1) Not employed 140 (36.1) 400–1000 25 (6.4) 1001–1999 3 (0.8) 2000–2999 55 (14.2) Marital status 279 (71.9) Not married 71 (18.3) Cohabiting 308 (79.4) No 308 (79.4) No 308 (79.4) Not applicable (for women without children) 9 (2.3) Gravidity 9 (2.3) Gravidity 278 (71.6) 10-2 102 (26.3) 3-4 278 (71.6) 278 (71.6) 28 (2.1) Partiy 9 (2.3) 0-2 102 (26.3) 3-4 278 (71.6) 4 or more 8 (2.1) Partiy 278 (71.6)	Ga-Adangbe	149 (38.4)
Educational level 14 (3.6) Primary 48 (12.4) Junior High School 141 (36.3) High School Education 25 (6.4) Vocational 102 (26.3) Tertiary 58 (14.9) Occupation 209 (53.9) Monthly income (GHS) 209 (53.9) Monthly income (GHS) 209 (53.9) Monthly income (GHS) 30.8 (3.8) 2000–2999 55 (14.2) Marital status 11 (18.3) Cohabiting 38 (9.8) Married 71 (18.3) Cohabiting 308 (79.4) No 308 (79.4) No 308 (79.4) No 308 (79.4) Not applicable (for women without children) 9 (2.3) Gravidity -2 0-2 102 (26.3) 3-4 278 (71.6) 4 or more 8 (2.1) Parity -2 0-2 219 (56.4) 3-4 219 (56.4) 3-4 219 (56.4)	Mole-Dagbani	10 (2.6)
No education14 (3.6)Primary48 (12.4)Junior High School141 (36.3)High School Education25 (6.4)Vocational102 (26.3)Tertiary58 (14.9)Occupation20 (53.9)Monthly income (GHS)209 (53.9)399 or less140 (36.1)400–100025 (6.4)1001–19993 (0.8)2000–299955 (14.2)Martial status38 (9.8)Married71 (18.3)Cohabiting38 (9.8)Maried279 (71.9)Yes71 (18.3)No308 (79.4)Not applicable (for women without children)9 (2.3)Gravidity278 (71.6)4 or more8 (21.1)Parity278 (71.6)4 or more278 (71.6)4 or more219 (56.4)3-4219 (56.4)3-4219 (56.4)3-4219 (56.4)3-4219 (56.4)3-4219 (56.4)3-4 <td>Other^b</td> <td>12 (3.1)</td>	Other ^b	12 (3.1)
Primary 48 (12.4) Junior High School 141 (36.3) High School Education 25 (6.4) Vocational 102 (26.3) Tertiary 58 (14.9) Occupation 209 (53.9) Monthly income (GHS) 209 (53.9) Monthly income (GHS) 209 (53.9) 399 or less 140 (36.1) 400–1000 25 (6.4) 1001–1999 3 (0.8) 2000–2999 5 (14.2) Marital status 71 (18.3) Not married 71 (18.3) Cohabiting 38 (9.8) Married 9 (23.1) Planned pregnancies 71 (18.3) No 308 (79.4) Not applicable (for women without children) 9 (23.1) Gravidity 9 (26.3) 3–4 278 (71.6) 4 or more 8 (2.1) Parity 278 (71.6) 0–2 102 (26.3) 3–4 278 (71.6) 4 or more 8 (2.1) Parity 219 (56.4) 0–2 102 (26.3) 3–4 219 (56.	Educational level	
Junior High School 141 (36.3) High School Education 25 (6.4) Vocational 102 (26.3) Tertiary 58 (14.9) Occupation 209 (53.9) Monthly income (GHS) 209 (53.9) Monthly income (GHS) 209 (53.9) 399 or less 140 (36.1) 400–1000 25 (6.4) 1001–1999 3 (0.8) 2000–2999 55 (14.2) Marital status 30 (8) Not married 71 (18.3) Cohabiting 38 (9.8) Married 279 (71.9) Planned pregnancies 71 (18.3) No 308 (79.4) Not applicable (for women without children) 9 (2.3) Gravidity 9 (2.3) Gravidity 278 (71.6) 3–4 278 (71.6) 4 or more 8 (2.1) Parity 219 (56.4) 0–2 219 (56.4) 3–4 219 (56.4) 3–4 219 (56.4) 4 or more 8 (2.1)	No education	14 (3.6)
High School Education 25 (6.4) Vocational 102 (26.3) Tertiary 58 (14.9) Occupation 209 (53.9) Monthly income (GHS) 209 (53.9) 399 or less 140 (36.1) 400–1000 25 (6.4) 1001–1999 3 (0.8) 2000–2999 55 (14.2) Marital status 30 (8.3) Not married 71 (18.3) Cohabiting 38 (9.8) Marited 279 (71.9) Planned pregnancies 279 (71.9) Yes 71 (18.3) No 308 (79.4) Not applicable (for women without children) 9 (2.3) Gravidity 278 (71.6) 3–4 278 (71.6) 4 or more 8 (2.1) Parity -2 0–2 219 (56.4) 3–4 219 (56.4) 3–4 219 (56.4) 3–4 219 (56.4) 4 or more 8 (2.1) Parity -2 0–2 219 (56.4) 3–4 219 (56.4) 3–4	Primary	48 (12.4)
Vocational 102 (26.3) Tertiary 58 (14.9) Occupation 179 (46.1) Not employed 209 (53.9) Monthly income (GHS) 399 or less 399 or less 140 (36.1) 400–1000 25 (6.4) 1001–1999 3 (0.8) 2000–2999 55 (14.2) Marital status 30 (8) Not married 71 (18.3) Cohabiting 38 (9.8) Married 279 (71.9) Planned pregnancies 11 (18.3) No 308 (79.4) Not applicable (for women without children) 9 (2.3) Gravidity 9 (2.3) Gravidity 278 (71.6) 0–2 102 (26.3) 3–4 278 (71.6) 4 or more 8 (2.1) Parity 20 0–2 219 (56.4) 3–4 219 (56.4) 4.0 219 (56.4) 3–4 219 (56.4) 4.0 219 (56.4) 3–4	Junior High School	141 (36.3)
Tertiary St (4.9) Occupation 179 (46.1) Not employed 209 (53.9) Monthly income (GHS) 399 or less 399 or less 140 (36.1) 400–1000 25 (6.4) 1001–1999 3 (0.8) 2000–2999 55 (14.2) Marital status 31 (18.3) Not married 71 (18.3) Cohabiting 38 (9.8) Married 279 (71.9) Planned pregnancies 71 Yes 71 (18.3) No 308 (79.4) Not applicable (for women without children) 9 (2.3) Gravidity 102 (26.3) 3-4 278 (71.6) 4 or more 8 (2.1) Parity -2 0-2 219 (56.4) 3-4 219 (56.4) 3-4 219 (56.4) 4 or more 8 (2.1)	High School Education	25 (6.4)
Occupation 179 (46.1) Not employed 209 (53.9) Monthly income (GHS) 140 (36.1) 399 or less 140 (36.1) 400–1000 25 (6.4) 1001–1999 3 (0.8) 2000–2999 55 (14.2) Marital status 71 (18.3) Cohabiting 38 (9.8) Married 71 (18.3) Cohabiting 308 (79.4) Not applicable (for women without children) 9 (2.3) Gravidity 102 (26.3) 3–4 278 (71.6) 4 or more 8 (2.1) Parity 278 (71.6) 0–2 219 (56.4) 0–2 219 (56.4) 4.0 r more 8 (2.1) Parity 219 (56.4) 0–2 219 (56.4) 3–4 219 (56.4) 3–4 219 (56.4)	Vocational	102 (26.3)
Employed 179 (46.1) Not employed 209 (53.9) Monthly income (GHS) 140 (36.1) 399 or less 140 (36.1) 400–1000 25 (6.4) 1001–1999 3 (0.8) 2000–2999 55 (14.2) Marital status 5 (14.2) Not married 71 (18.3) Cohabiting 38 (9.8) Married 279 (71.9) Planned pregnancies 279 (71.9) Yes 71 (18.3) No 308 (79.4) Not applicable (for women without children) 9 (2.3) Gravidity 102 (26.3) 3–4 278 (71.6) 4 or more 8 (2.1) Parity 278 (71.6) 0–2 102 (26.3) 3–4 278 (71.6) 4 or more 8 (2.1) Parity 219 (56.4) 0–2 219 (56.4) 3–4 219 (56.4) 3–4 219 (56.4) 3–4 219 (56.4) 3–4 169 (43.6)	Tertiary	58 (14.9)
Notemployed 209 (53.9) Monthly income (GHS) 140 (36.1) 399 or less 140 (36.1) 400–1000 25 (6.4) 1001–1999 3 (0.8) 2000–2999 55 (14.2) Marital status 71 (18.3) Cohabiting 38 (9.8) Married 279 (71.9) Planned pregnancies 71 (18.3) No 308 (79.4) Not applicable (for women without children) 9 (2.3) Gravidity 308 (79.4) 0–2 102 (26.3) 3–4 278 (71.6) 4 or more 8 (2.1) Parity 278 (71.6) 0–2 102 (26.3) 3–4 278 (71.6) 4 or more 8 (2.1) Parity 219 (56.4) 0–2 219 (56.4) 3–4 219 (56.4) 3–4 219 (56.4) 3–4 219 (56.4) 3–4 169 (43.6)	Occupation	
Monthly income (GHS)399 or less140 (36.1)400–100025 (6.4)1001–19993 (0.8)2000–299955 (14.2)Marital status71 (18.3)Not married71 (18.3)Cohabiting38 (9.8)Married279 (71.9)Planned pregnancies71 (18.3)No308 (79.4)Not applicable (for women without children)9 (2.3)Gravidity0-20-2102 (26.3)3-4278 (71.6)4 or more8 (2.1)Parity0-20-2219 (56.4)3-4219 (56.4)3-4169 (43.6)	Employed	179 (46.1)
399 or ess 140 (36.1) 400-1000 25 (6.4) 1001-1999 3 (0.8) 2000-2999 55 (14.2) Marital status 71 (18.3) Not married 71 (18.3) Cohabiting 38 (9.8) Married 279 (71.9) Planned pregnancies 71 (18.3) No 308 (79.4) Not applicable (for women without children) 9 (2.3) Gravidity 9 (2.3) 0-2 102 (26.3) 3-4 278 (71.6) 4 or more 8 (2.1) Parity -2 0-2 219 (56.4) 3-4 219 (56.4) 3-4 219 (56.4) 3-4 169 (43.6)	Not employed	209 (53.9)
400-100 25 (6.4) 1001-1999 3 (0.8) 2000-2999 55 (14.2) Marital status 71 (18.3) Not married 71 (18.3) Cohabiting 38 (9.8) Married 279 (71.9) Planned pregnancies 71 (18.3) No 308 (79.4) Not applicable (for women without children) 9 (2.3) Gravidity 9 (2.3) 0-2 102 (26.3) 3-4 278 (71.6) 4 or more 8 (2.1) Parity -2 0-2 219 (56.4) 3-4 219 (56.4) 3-4 169 (43.6)	Monthly income (GHS)	
1001-1999 3 (0.8) 2000-2999 55 (14.2) Marital status 7 Not married 71 (18.3) Cohabiting 38 (9.8) Married 279 (71.9) Planned pregnancies 71 (18.3) No 308 (79.4) Not applicable (for women without children) 9 (2.3) Gravidity 9 (2.3) 0-2 102 (26.3) 3-4 278 (71.6) 4 or more 8 (2.1) Parity -2 0-2 219 (56.4) 3-4 219 (56.4) 3-4 169 (43.6)	399 or less	
2000–2999 55 (14.2) Marital status 71 (18.3) Not married 38 (9.8) Cohabiting 38 (9.8) Married 279 (71.9) Planned pregnancies 71 (18.3) No 308 (79.4) Not applicable (for women without children) 9 (2.3) Gravidity 9 (2.3) 0–2 102 (26.3) 3–4 278 (71.6) 4 or more 8 (2.1) Parity -2 0–2 219 (56.4) 3–4 219 (56.4) 4.0 109 (54.3)	400-1000	
Marital status Not married 71 (18.3) Cohabiting 38 (9.8) Married 279 (71.9) Planned pregnancies 71 (18.3) No 308 (79.4) Not applicable (for women without children) 9 (2.3) Gravidity 9 (2.3) 0-2 102 (26.3) 3-4 278 (71.6) 4 or more 8 (2.1) Parity -2 0-2 219 (56.4) 3-4 169 (43.6)		
Not married 71 (18.3) Cohabiting 38 (9.8) Married 279 (71.9) Planned pregnancies 71 (18.3) Yes 71 (18.3) No 308 (79.4) Not applicable (for women without children) 9 (2.3) Gravidity 9 (2.3) 0-2 102 (26.3) 3-4 278 (71.6) 4 or more 8 (2.1) Parity 9 0-2 219 (56.4) 3-4 169 (43.6)		55 (14.2)
Cohabiting 38 (9.8) Married 279 (71.9) Planned pregnancies 71 (18.3) Yes 71 (18.3) No 308 (79.4) Not applicable (for women without children) 9 (2.3) Gravidity 9 (2.3) 0-2 102 (26.3) 3-4 278 (71.6) 4 or more 8 (2.1) Parity 70 0-2 219 (56.4) 3-4 169 (43.6)		
Married 279 (71.9) Planned pregnancies 71 (18.3) Yes 71 (18.3) No 308 (79.4) Not applicable (for women without children) 9 (2.3) Gravidity 9 (2.3) 0-2 102 (26.3) 3-4 278 (71.6) 4 or more 8 (2.1) Parity 9 0-2 219 (56.4) 3-4 169 (43.6)		
Planned pregnancies Yes 71 (18.3) No 308 (79.4) Not applicable (for women without children) 9 (2.3) Gravidity 9 (2.3) 0-2 102 (26.3) 3-4 278 (71.6) 4 or more 8 (2.1) Parity 9 0-2 219 (56.4) 3-4 169 (43.6)	-	
Yes 71 (18.3) No 308 (79.4) Not applicable (for women without children) 9 (2.3) Gravidity 9 0-2 102 (26.3) 3-4 278 (71.6) 4 or more 8 (2.1) Parity 9 0-2 219 (56.4) 3-4 169 (43.6)		279 (71.9)
No 308 (79.4) Not applicable (for women without children) 9 (2.3) Gravidity 9 0-2 102 (26.3) 3-4 278 (71.6) 4 or more 8 (2.1) Parity -2 0-2 219 (56.4) 3-4 169 (43.6)		
Not applicable (for women without children) 9 (2.3) Gravidity 9 0-2 102 (26.3) 3-4 278 (71.6) 4 or more 8 (2.1) Parity 9 0-2 219 (56.4) 3-4 169 (43.6)		
Gravidity 0-2 102 (26.3) 3-4 278 (71.6) 4 or more 8 (2.1) Parity 700 0-2 219 (56.4) 3-4 169 (43.6)		
0-2 102 (26.3) 3-4 278 (71.6) 4 or more 8 (2.1) Parity 219 (56.4) 3-4 169 (43.6)		9 (2.3)
3-4 278 (71.6) 4 or more 8 (2.1) Parity 219 (56.4) 3-4 169 (43.6)	-	102 (26.2)
4 or more 8 (2.1) Parity 0-2 219 (56.4) 3-4 169 (43.6)		
Parity 219 (56.4) 3-4 169 (43.6)		. ,
0-2 219 (56.4) 3-4 169 (43.6)		8 (2.1)
3–4 169 (43.6)	-	210 /FC A

Other*; refers to Judaism, Hinduism, and Buddhism. Other*; refers to krobo and Fulani, * Mean \pm Standard Deviation

Table 2 Knowledge of folic acid deficiency among respondents (N = 388)

Variable	n (%)
Folic acid is a water-soluble vitamin	
Yes	120 (30.9)
No	268 (69.1)
What is the best time for a woman of reproductive ag acid sufficient?	e to be folic
Preconception	99 (25.5)
After conception	289 (74.5)
Folic acid deficiency is of public health concern	
Yes	309 (79.6)
No	79 (20.4)
Deficiency of folic acid may cause neural tube defects	
Yes	199 (51.3)
No	189 (48.7)
A deficiency of folic acid may cause anaemia	
Yes	275 (70.9)
No	113 (29.1)
Which of the following is not a good source of natural folic acid?	ly occurring
Dark green leafy vegetables	63 (16.2)
Dried beans and peas (legumes)	3 (0.8)
Citrus fruits and juices	60 (15.5)
Unfortified polished rice and noodles/pasta	262 (67.5)

monthly income of Ghs 399 or below, while only 14.2% reported a monthly income between Ghs 2000–2999. Notably, a significant proportion (80.2%) of the participants reported having unplanned pregnancies. In terms of parity, the findings revealed that many respondents (56.4%) had between 0 and 2 children. Furthermore, most of the participants (71.6%) experienced 3–4 pregnancies.

Data on the knowledge of participants regarding folic acid deficiency are shown in Table 2, whereas findings on awareness are shown in Table 3. Among all the participants, 30.9% accurately recognized that folic acid is a water-soluble vitamin. A quarter of the participants (25.5%) correctly identified the preconception period as the optimal time for women of reproductive age to ensure adequate folic acid levels. Furthermore, a significant majority (79.9%) correctly acknowledged that folic acid deficiency poses a public health concern. Slightly over half of the participants (51.3%) knew that folic acid deficiency can lead to neural tube defects, while 70.9% correctly recognized that folic acid deficiency may cause anaemia. Moreover, most participants (67.5%) correctly reported that unfortified polished rice and noodles/pasta are not reliable sources of naturally occurring folic acid.

In all, approximately 68% of respondents showed a good level of awareness, while approximately 46.1% of the women who had good knowledge regarding folic acid had a score \geq 4 out of 6 questions asked (Figs. 1 and 2). The use of folic acid supplements and the intake of folic acid-fortified foods were rather low, with 75% of participants

participants (N=388) Variable n (%) Have you ever heard or read about folates/folic acid? 361 (93.0) No 27 (7.0) What is your main source of information regarding folic acid? Jack (93.0) Physician 123 (31.7) No 236 (60.8) Midwives/Nurse 233 (65.2) Yes 253 (65.2) No 106 (27.3) TV/Radio 253 (65.2) No 260 (67.0) Ves 299 (25.5) No 209 (25.5) No 209 (25.5) No 209 (27.1) No <th2< th=""><th>Table 3 Awareness and use of folic acid among study</th><th>/</th></th2<>	Table 3 Awareness and use of folic acid among study	/
Have you ever heard or read about folates/folic acid? Have you ever heard or read about folates/folic acid? Yes 361 (93.0) No 27 (7.0) What is your main source of information regarding folic acid? Image: state		
Yes 361 (93.0) No 27 (7.0) What is your main source of information regarding folic acid? Image: Comparison of the second o	Variable	n (%)
No 27 (7.0) What is your main source of information regarding folic acid? 27 (7.0) Physician 123 (31.7) No 236 (60.8) Midwives/Nurse 236 (60.8) Yes 233 (65.2) No 253 (65.2) No 106 (27.3) TV/Radio 201 (25.5) No 201 (25.5) No 201 (25.5) No 201 (27.5) Yes 294 (75.8) No 201 (27.5) Yes 201 (27.5) No 201 (27.5) <	Have you ever heard or read about folates/folic acid?	
What is your main source of information regarding folic acid? Physician Yes 123 (31.7) No 236 (60.8) Midwives/Nurse 253 (65.2) No 106 (27.3) TV/Radio 106 (27.3) TV/Radio 260 (67.0) Do you know the importance of folic acid? 99 (25.5) No 260 (67.0) Do you know the importance of folic acid? 299 (77.1) No 209 (77.1) No 209 (25.5) No 209 (25.5) No 209 (25.5) No 260 (67.0) Pres 299 (77.1) No 80 (22.9) Do you know the food sources of folic acid? 99 (25.5) No 204 (75.8) No 94 (24.2) Have you ever taken folic acid supplements or multivitatus 100 (20.2) Yes 343 (88.4) No 343 (88.4) No 343 (20.2) Yes 343 (20.2) Yes 343 (20.2) Yes 343 (20.2)	Yes	361 (93.0)
acid? Physician Yes 123 (31.7) No 236 (60.8) Midwives/Nurse 233 (65.2) Yes 253 (65.2) No 106 (27.3) No 99 (25.5) No 260 (67.0) Yes 99 (25.5) No 260 (67.0) Do you know the importance of folic acid? 99 (25.5) No 260 (67.0) Pes 260 (67.0) Do you know the importance of folic acid? 99 (27.1) No 80 (22.9) Do you know the food sources of folic acid? 99 (72.1) Yes 294 (75.8) No 94 (24.2) Have you ever taken folic acid supplements or multivitatus 94 (24.2) Yes 343 (88.4) No 343 (88.4) N	No	27 (7.0)
Yes 23 (31.7) No 236 (60.8) Midwives/Nurse 253 (65.2) Yes 253 (65.2) No 106 (27.3) TV/Radio 99 (25.5) No 260 (67.0) Do you know the importance of folic acid? 99 (27.1) No 209 (77.1) No 89 (22.9) Do you know the food sources of folic acid? 99 (27.5) No 89 (22.9) Do you know the food sources of folic acid? 99 (77.1) Yes 294 (75.8) No 94 (24.2) Have you ever taken folic acid supplements or multivituru 104 (24.2) Yes 343 (88.4) No 43 (18.4) No 343 (88.4) No 343 (88.4) <td< th=""><th></th><th></th></td<>		
No 236 (60.8) Midwives/Nurse 236 (60.8) Yes 253 (65.2) No 106 (27.3) TV/Radio 260 (67.0) TV/Radio 260 (67.0) Do you know the importance of folic acid? 299 (77.1) No 209 (77.1) No 89 (22.9) Do you know the food sources of folic acid? 294 (75.8) No 94 (24.2) Have you ever taken folic acid supplements or multivitation 43 (88.4) No 343 (88.4)	Physician	
No 253 (65.2) No 106 (27.3) TV/Radio 260 (67.0) Yes 99 (25.5) No 260 (67.0) Do you know the importance of folic acid? 299 (77.1) No 89 (22.9) Do you know the food sources of folic acid? 299 (77.1) No 89 (22.9) Do you know the food sources of folic acid? 294 (75.8) No 94 (24.2) Have you ever taken folic acid supplements or multivitature 143 (88.4) No 343 (88.4) No 45 (11.6) Have you currently taking any folic acid supplements? 152 (39.2)	Yes	123 (31.7)
Yes 253 (65.2) No 106 (27.3) TV/Radio 200 (67.0) Yes 260 (67.0) Do you know the importance of folic acid? 299 (77.1) No 89 (22.9) Do you know the food sources of folic acid? 294 (75.8) No 94 (24.2) Have you ever taken folic acid supplements or multivitation 43 (88.4) No 343 (88.4) No 45 (11.6) Are you currently taking any folic acid supplements? Yes (32.9)	No	236 (60.8)
No 106 (27.3) TV/Radio 106 (27.3) Yes 99 (25.5) No 260 (67.0) Do you know the importance of folic acid? 299 (77.1) No 89 (22.9) Do you know the food sources of folic acid? 99 (25.5) No 299 (77.1) No 89 (22.9) Do you know the food sources of folic acid? 99 (25.5) No 99 (25.5) No 99 (27.1) Yes 299 (77.1) No 99 (22.9) Do you know the food sources of folic acid? 99 (25.5) Yes 294 (75.8) No 94 (24.2) Have you ever taken folic acid supplements or multivitatus Verticatus Yes 343 (88.4) No 45 (11.6) Are you currently taking any folic acid supplements? Yes Yes 152 (39.2)	Midwives/Nurse	
TV/Radio 99 (25.5) Yes 99 (25.5) No 260 (67.0) Do you know the importance of folic acid? 99 (25.5) Yes 299 (77.1) No 89 (22.9) Do you know the food sources of folic acid? 99 (25.5) Yes 299 (77.1) No 89 (22.9) Do you know the food sources of folic acid? 99 (25.5) Yes 294 (75.8) No 94 (24.2) Have you ever taken folic acid supplements or multivitation 94 (24.2) Yes 343 (88.4) No 45 (11.6) Are you currently taking any folic acid supplements? 152 (39.2)	Yes	253 (65.2)
Yes 99 (25.5) No 260 (67.0) Do you know the importance of folic acid? 99 (77.1) Yes 299 (77.1) No 89 (22.9) Do you know the food sources of folic acid? 99 (75.5) Yes 294 (75.8) No 94 (24.2) Have you ever taken folic acid supplements or multivitation 43 (88.4) No 343 (88.4) No 45 (11.6) Are you currently taking any folic acid supplements? 152 (39.2)	No	106 (27.3)
No 260 (67.0) Do you know the importance of folic acid? 299 (77.1) Yes 299 (77.1) No 89 (22.9) Do you know the food sources of folic acid? Yes Yes 294 (75.8) No 94 (24.2) Have you ever taken folic acid supplements or multivitation Yes Yes 343 (88.4) No 45 (11.6) Are you currently taking any folic acid supplements? Yes	TV/Radio	
Do you know the importance of folic acid? Yes 299 (77.1) No 89 (22.9) Do you know the food sources of folic acid? Yes Yes 294 (75.8) No 94 (24.2) Have you ever taken folic acid supplements or multivitation Yes Yes 343 (88.4) No 45 (11.6) Are you currently taking any folic acid supplements? Yes (39.2)	Yes	99 (25.5)
Yes 299 (77.1) No 89 (22.9) Do you know the food sources of folic acid? Yes Yes 294 (75.8) No 94 (24.2) Have you ever taken folic acid supplements or multivitation Yes Yes 343 (88.4) No 45 (11.6) Are you currently taking any folic acid supplements? Yes	No	260 (67.0)
No 89 (22.9) Do you know the food sources of folic acid? 89 (22.9) Yes 294 (75.8) No 94 (24.2) Have you ever taken folic acid supplements or multivitation 1 Yes 343 (88.4) No 45 (11.6) Are you currently taking any folic acid supplements? 152 (39.2)	Do you know the importance of folic acid?	
Do you know the food sources of folic acid? 294 (75.8) Yes 294 (75.8) No 94 (24.2) Have you ever taken folic acid supplements or multivitamm Yes Yes 343 (88.4) No 45 (11.6) Are you currently taking any folic acid supplements? Yes Yes 152 (39.2)	Yes	299 (77.1)
Yes 294 (75.8) No 94 (24.2) Have you ever taken folic acid supplements or multivitari 1 Yes 343 (88.4) No 45 (11.6) Are you currently taking any folic acid supplements? 1 Yes 152 (39.2)	No	89 (22.9)
No94 (24.2)Have you ever taken folic acid supplements or multivitaminYes343 (88.4)No45 (11.6)Are you currently taking any folic acid supplements?Yes152 (39.2)	Do you know the food sources of folic acid?	
Have you ever taken folic acid supplements or multivitaminYes343 (88.4)No45 (11.6)Are you currently taking any folic acid supplements?152 (39.2)	Yes	294 (75.8)
Yes 343 (88.4) No 45 (11.6) Are you currently taking any folic acid supplements? 152 (39.2)	No	94 (24.2)
No45 (11.6)Are you currently taking any folic acid supplements?Yes152 (39.2)	Have you ever taken folic acid supplements or multivitation	min
Are you currently taking any folic acid supplements? Yes 152 (39.2)	Yes	343 (88.4)
Yes 152 (39.2)	No	45 (11.6)
	Are you currently taking any folic acid supplements?	
No 236 (60.9)	Yes	152 (39.2)
	No	236 (60.9)

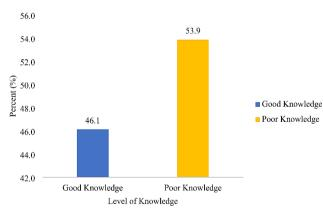
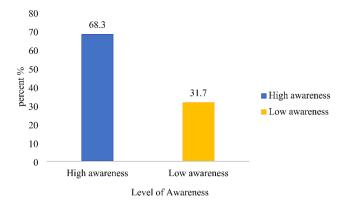


Fig. 1 Participants' FA knowledge level

reporting never taking folic acid supplements and nearly 85% having not consumed any folic acid -fortified products in the past week (Figs. 3 and 4). Additionally, awareness and knowledge of folic acid were associated with folic acid supplement use per week, P value < 0.01 (Tables 4 and 5).





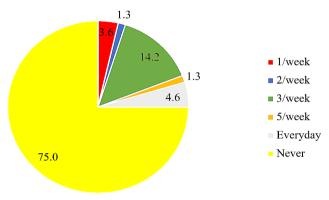


Fig. 3 Use of folate supplements among participants

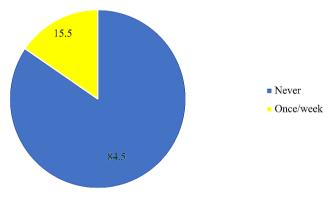


Fig. 4 Intake of folic acid-fortified foods

Table 4Association between knowledge score and FA use perweek

*FA use per week	FA knowledge category		Р
	Good knowledge	Poor knowledge	value
	(n %)	(n %)	
Never	114 (39.2)	177 (60.8)	< 0.01
Once	5 (35.7)	9 (64.3)	
Twice	0 (0.0)	5 (100.0)	
Thrice	55 (100.0)	0 (0.0)	
Quintuple	0 (0.0)	5 (100.0)	
Everyday	5 (27.8)	13 (72.2)	
*CA. Calia a sid			

*FA: Folic acid

 Table 5
 Association between awareness score and FA use per week

*FA use per week	FA awareness category		Р
	High awareness (n %)	Low awareness (n %)	value
Never	180 (61.9)	111 (38.1)	< 0.01
Once	10 (71.4)	4 (28.6)	
Twice	5 (100.0)	0 (0.0)	
Thrice	55 (100.0)	0 (0.0)	
Quintuple	5 (100.0)	0 (0.0)	
Everyday	10 (55.6)	8 (44.4)	
*FA: Falia a sid			

*FA: Folic acid

Discussion

Folate/folic acid plays a crucial role in the achievement of healthy pregnancy and lactation. Not only do pregnant and lactating women need to understand the value of folate/ folic acid, but they must also be able to modify and evaluate their diet to support both normal physiological changes of the women for optimal growth and the development of the foetus and offspring [13].

This study revealed that the participants had a good level of high awareness (68.3%), but their knowledge level was significantly lower (46.1%). Compared to previous studies conducted in Australia and China, where 36.5% and 57.0% of women had high awareness of folic acid supplementation, respectively, the current findings were higher [14, 15]. However, the awareness level was lower than that in a study conducted in the USA, which reported that 88.0% of women had high awareness of folic acid [16]. This difference in awareness level could be attributed to the higher percentage of university graduates in the USA study (65.6%) compared to the present study (14.9%).

In our study, it was found that 51.5% of pregnant and lactating women had knowledge regarding the preventive role of folic acid in neural tube defects (NTDs), and 25.5% of the respondents were aware of the recommended timeframe for folic acid supplementation to prevent birth defects. However, these findings were lower compared to a study conducted in China, where 82.7% of pregnant women knew that folic acid prevents NTDs, and 64.5% were aware of the optimal period for ensuring folic acid sufficiency among women of reproductive age [17]. Moreover, our findings were also lower than those of a previous study reporting that over 70% of pregnant women were knowledgeable about the preventive effects of folic acid and the optimal timing for folic acid sufficiency [18]. Apart from the inherent individual variabilities in knowledge and awareness of respondents which were a result of differences in educational background, socio-economic status and educational status/ levels among others, the variations in the folate/ folic acid knowledge and awareness across studies could also be mainly attributed to the different cut-offs and testing scales used for the assessment. Some studies used normreferenced testing which is based on the average performance of the group, others used criterion-referenced testing which uses a predefined mark as good while others did not mention the assessment tool used [13–21]. Even when criterion-referenced testing was used, the cut-off for good knowledge or awareness differed and typically ranged between 70 and 85% and as such makes comparison difficult.

In this study, the overall frequency of daily folic acid intake among the participants was reported to be 4.6%. This finding differs from previous studies conducted in the US and Qatar, where 25.0% and 55.4% of women, respectively, reported taking folic acid supplements daily [16, 19]. The low utilization of folic acid supplements among pregnant and lactating women is concerning, considering that multiple studies have demonstrated the potential of daily folic acid intake in preventing various health issues associated with folic acid deficiency, such as cancer, preterm birth, low birth weight, and NTDs [20]. Some studies attribute the low use of folic acid supplements by women to the adverse effects such as nausea and vomiting [3, 14, 17, 18].

Our study showed a significant association between folic acid use and the level of knowledge and awareness among participants regarding folic acid and its role in human health. In accordance with prior studies [21, 22], it becomes evident that heightened knowledge, suitable guidance, efficient communication, and health enlightenment concerning iron and folic acid supplements (IFAS) amid expectant mothers culminate in remarkable enhancements in their adherence. To achieve such outcomes, it is imperative to disseminate targeted and concentrated information and administer comprehensive instruction and counsel about the significance of IFAS during pregnancy. Conversely, numerous studies have identified challenges in behavioural adjustments as the underlying cause of the discrepancy between folic acid awareness, knowledge, and utilization [23-25]. The use of folic acid supplements necessitates behavioural changes influenced by various factors, such as awareness, knowledge, educational background, and pregnancy planning [26].

The findings of this study emphasize the importance of expanding educational campaigns to promote the use of folic acid and enhance knowledge about its benefits. Several countries have implemented such campaigns with positive outcomes. For instance, in Australia, a national folic acid campaign launched in 1997 resulted in a significant increase in awareness among women of childbearing age. The percentage of women who understood the importance of folic acid in preventing NTDs rose from 25.5% in 1994 to 77.0% in 2007. Similarly, the percentage of women who knew the appropriate timing for folic acid intake increased from 11.5 to 38.9% in 2007, and the usage of folic acid supplements also saw a rise from 37.2% in 1998 to 63.7% in 2007 [21] The United States also conducted national folic acid campaigns since the mid-1990s, leading to consistent increases in awareness. The percentage of women who had heard of folic acid rose from 52.0% in 1995 to 84.0% in 2005, while the proportion of women who understood its role in preventing NTDs increased from 4.0 to 19.0%. Additionally, the use of folic acid supplements increased from 28.0 to 33.0% during the same study period [21].

Additionally, our findings underscore the significant role of midwives and nurses in raising awareness among pregnant and lactating women about the importance of folic acid during these crucial periods. Most participants (65.2%) attributed their knowledge to the efforts of healthcare professionals. However, the roles of television, radio, doctors, and nutritionists were not as prominent. This highlights the potential for healthcare systems to further engage and educate pregnant and lactating mothers regarding folic acid intake during pregnancy and lactation. Similar results have been reported in studies conducted in Saudi Arabia and Nigeria, where health workers emerged as the primary source of information about folic acid for women [22, 27]. Moreover, additional efforts are needed to enhance understanding and awareness of folic acid through television and radio platforms, given the participants' higher exposure to such media channels.

Strengths and limitations of the study

This cross-sectional study on folic acid supplementation among pregnant and lactating women in Dodowa, Ghana, had several strengths. The use of a cross-sectional design allowed for a snapshot of knowledge and practices within a specific period, while a descriptive approach provided insights into prevalence and distribution. The study's focus on a specific geographic area enhanced its relevance and applicability for targeted interventions. The use of standardized data collection tools and techniques ensured consistency and reliability.

However, there were limitations to consider. The crosssectional design could not establish causal relationships, and self-reported data introduced the possibility of recall and social desirability biases. The sample size and sampling technique may limit generalizability, as the study was conducted in a specific region and may not represent the entire population. Also, the norm-referenced testing used to grade the knowledge and awareness score may be different from the criterion reference test that is used in some studies and as such they may be variations in the levels of good and the self-administered questionnaires were developed based on relevant literature and expert recommendations. Future research with longitudinal designs and larger, representative samples could further enhance the understanding of folic acid awareness, knowledge and use.

Conclusions

Clearly, the study revealed gaps in knowledge, awareness, and use of folic acid among pregnant and lactating women in the peri-urban community. These findings underscore the need for educational campaigns and interventions to promote folic acid supplementation and fortification involving healthcare providers, media, and public health initiatives. The findings may inform nutrition education plans that will help reduce hidden hunger and improve nutrition security and advise policy actions towards achieving Sustainable Development Goal 2 in Ghana.

Abbreviations

Vitamin B ₆	Pyridoxine
Vitamin B ₁₂	cobalamin
Vitamin B ₉	Folate
DFE	Dietary folate equivalents
DNA	Deoxyribonucleic acid
FA	Folic acid
IFAS	Iron and folic acid supplementation
IRB	Internal Review Board
Μ	Mean
NTDs	Neural tube defects
RNA	Ribonucleic acid
SD	Standard deviation
USA	United States of America

Acknowledgements

Our appreciation goes to Mr. Fred Ato Sam, Ms. Sandra Edinam, Ms. Gracia Gatsey, Ms. Firdaus Adams, Mr. Richard Ansong, Mrs. Eunice N. Berko, Patience Atitsogbey, Mr Eric and the Staff of the Department of Nutrition and Food Science, University of Ghana for their support and inputs that shaped this work.

Author contributions

The design and conception of the study were led by OAH, MSA, FKS, and IF. They were also responsible for developing the interview topic guide, which was further refined by OAH, IF, CN, BAD, BA, MSA, and FKS. The manuscript write-up, data analysis, proofreading, and formatting were conducted by OAH, IF, CN, BAD, BA, MSA, FKS, AOG, EEA, and OKK. All authors actively participated in reading and approving the final manuscript.

Funding

This research was partially self-funded and additional funds were obtained from the OR Tambo Research Chair and the BANGA Africa Project, all from the University of Ghana. The Ghana Education Trust Fund (GETFUND) paid my Tuition fees that made it possible for this research to be implemented.

Data availability

The datasets utilized and analysed in the present study are available from the corresponding author upon reasonable request.

Declarations

Ethics approval and consent to participate

This research was carried in accordance with the Declaration of Helsinki and the study protocol was approved by the ethics committee of the Noguchi Memorial Institute for Medical Research (NMIMR-IRB CPN: 031/21–22). Additionally, permission was obtained from the district assembly, and participants gave informed written consent to be part of the study after the study protocol was carefully explained to them in a language they best understood. Informed consent was obtained from the parents/ legal guardian or caregivers of participants who were below 16 years of age.

Consent for publication

Not Applicable.

Competing interests

The authors declare no competing interests.

Author details

¹Department of Nutrition and Food Science, University of Ghana, Legon, Accra, Ghana

²Department of Food Science, University of Leeds, Leeds, England ³Faculty of Chemistry and Pharmacy, Medicinal Chemistry II, University of Regensburg, Regensburg, Germany

⁴Institutional Care Division, Ghana Health Services, Accra, Ghana ⁵Department of Education, University of Ghana, Legon, Accra, Ghana ⁶Department of Food Process Engineering, University of Ghana, Legon, Accra, Ghana

Received: 3 July 2023 / Accepted: 11 March 2024 Published online: 05 April 2024

References

- Zheng Y, Cantley LC. Toward a better understanding of folate metabolism in health and disease. Journal of Experimental Medicine. Volume 216. Rockefeller University; 2019. pp. 253–66.
- Rogers LM, Cordero AM, Pfeiffer CM, Hausman DB, Tsang BL, De-Regil LM, et al. Global folate status in women of reproductive age: a systematic review with emphasis on methodological issues. Ann N Y Acad Sci. 2018;1431(1):35–57.
- Kancherla V, Botto LD, Rowe LA, Shlobin NA, Caceres A, Arynchyna-Smith A, et al. Preventing birth defects, saving lives, and promoting health equity: an urgent call to action for universal mandatory food fortification with folic acid. Lancet Glob Health. 2022;10(7):e1053–7.
- Alhassan A, Adam A, Nangkuu D. Prevalence of neural tube defect and hydrocephalus in Northern Ghana. J Med Biomedical Sci. 2017;6(1):18–23.
- Zaganjor I, Sekkarie A, Tsang BL, Williams J, Razzaghi H, Mulinare J et al. Describing the prevalence of neural tube defects worldwide: a systematic literature review. PLoS ONE 2016;11(4).
- Anyebuno M, Amofa G, Peprah S, Affram A. Neural tube defects at Korle Bu Teaching Hospital, Accra, Ghana. East Afr Med J [Internet]. 1993 Sep [cited 2019 Aug 21];70(9):572–4. Available from: http://www.ncbi.nlm.nih.gov/ pubmed/8181439.
- Bationo F, Songré-Ouattara LT, Hama-Ba F, Baye K, Hemery YM, Parkouda C, et al. Folate Status of women and children in Africa–Current Situation and improvement strategies. Food Reviews International. Volume 36. Taylor and Francis Inc.; 2020. pp. 1–14.
- Green P, Datta Mitra A. Megaloblastic anemias: Nutritional and other causes. Med Clin North Am. 2017;101(2):297–317.
- Wegmüller R, Bentil H, Wirth JP, Petry N, Tanumihardjo SA, Allen L et al. Anaemia, micronutrient deficiencies, malaria, hemoglobinopathies and malnutrition in young children and nonpregnant women in Ghana: findings from a national survey. PLoS ONE. 2020;15(1).
- 10. Ghana Statistical Service. 2010 Population and Housing Census: District Analytical Report. SHAI OSUDOKU DISTRICT [Internet]. 2014. Available from: www.statsghana.gov.gh.

- 11. Charan J, Biswas T. How to calculate sample size for different study designs in medical research? Indian J Psychol Med. 2013;35(2):121–6.
- Flynn A, Tremblay PF, Rehm J, Wells'. S. A modified random walk door-to-door recruitment strategy for collecting social and biological data relating to mental health, substance use, addiction, and violence problems in a Canadian community. 2, Int J Alcohol Drug Res. 2013.
- Hassan HÉ, zeblawy, Youness EM, Zahran KM, Nady FS. Pyrex Journals. 2015;1(3):13–26.
- Mahomed K, Stanton M. Awareness and use of peri conceptual folic acid supplements amongst pregnant women at a metropolitan hospital. 2018;9(6):387–90.
- Zeng Z, Yuan P, Wang Y, Ma X, Zhu J. Folic acid awareness and intake among women in areas with a high prevalence of neural tube defects in China: a cross-sectional study. 2011;14(7):1142–7.
- Sharp GF, Naylor LA, Cai J, Hyder ML, Chandra P, Guillory VJ. Assessing awareness, knowledge and use of folic acid in Kansas women between the ages of 18 and 44 years. Matern Child Health J. 2009;13(6):814–21.
- Cui M, Lu XL, Liu YY, Wang F, Xie XL, Cheng XY, et al. Knowledge and intake of folic acid to prevent neural tube defects among pregnant women in urban China: a cross-sectional study. BMC Pregnancy Childbirth. 2021;21(1):1–9.
- Kim J, Yon M, Kim C, II, Lee Y, Moon GI, Hong J, et al. Preconceptional use of folic acid and knowledge about folic acid among low-income pregnant women in Korea. Nutr Res Pract. 2017;11(3):240–6.
- Lolowa AM, Selim N, Alkuwari M, Salem Ismail M. Knowledge and intake of folic acid among teachers of childbearing age in the state of Qatar: a crosssectional study. BMJ Open. 2019;9(4).
- Binod R, Sushil K. Prevalence of Women Taking Folic Acid During Pregnancy and its Impact on Child's Birth Weight in Duwakot, Nepal. International Journal of Medical Science and Clinical Inventions [Internet]. 2017;4(8):3160–2. Available from: http://valleyinternational.net/ijmsci/v4-i8/7%20ijmsci.pdf.
- Rofail D, Colligs A, Abetz L, Lindemann M, Maguire L. Factors contributing to the success of folic acid public health campaigns. J Public Health. 2012; 34:90–9. https://doi.org/10.1093/pubmed/fdr048.
- Okon UA, Ibrahim BS, Usman R, Adedire E, Balogun MS, Olayinka A. Awareness and use of folic acid among women of childbearing age in Benue State, Nigeria. Pan Afr Med J. 2020;37(60):1–11.
- Crider KS, Bailey LB, Berry RJ. Folic acid food fortification-its history, effect, concerns, and future directions. Nutrients. 2011;3(3):370–84.
- 24. Millacura N, Pardo R, Cifuentes L, Suazo J. Effects of folic acid fortification on orofacial clefts prevalence: a meta-analysis. Public Health Nutr. 2017;20(12):2260–8.
- Noor RA, Abioye AI, Ulenga N, Msham S, Kaishozi G, Gunaratna NS, et al. Large–scale wheat flour folic acid fortification program increases plasma folate levels among women of reproductive age in urban Tanzania. PLoS ONE. 2017;12(8):1–16.
- Barrett G, Shawe J, Howden B, Patel D, Ojukwu O, Pandya P et al. Why do women invest in pre-pregnancy health and care? A qualitative investigation with women attending maternity services. BMC Pregnancy Childbirth. 2015;15(1).
- Bukhari AA, Bajouh OS, Aljehani MA, Alzahrani NJ, Al Qahtani AM, Almrstani AM. The awareness of folic acid supplements among women of Childbearing Age in King Abdulaziz University Hospital, Jeddah-Saudi Arabia. Int J Life-Sciences Sci Res. 2016;2(5):592–8.

Publisher's Note

Springer Nature remains neutral with regard to jurisdictional claims in published maps and institutional affiliations.